

WITH OUR PORTABLE TELESCOPIC BUILDINGS



Portable Teleshops



Using our innovative structural insulated steel panels, Artspan® manufactures a portable, telescopic structure that provides a temporary or permanent building solution.

TAKE YOUR BUILDING WITH YOU

Artspan[®] Teleshops provide an on-site building solution for your needs. Serving a variety of industries, these moveable buildings ensure projects run efficiently in remote areas.



Mining



Logistics



Oil & Gas



Wash Facility



Heavy Construction



Maintenance Buildings







The heavy-duty skid frame and structure along with the strength of the structural insulated steel panels offer a design that's built to move and withstand the harshest conditions and climates.



Protect your equipment and staff in a structurally engineered, climate-controlled environment. The exceptional thermal properties of these buildings provide a work or storage space that is warm in the winter and cool in the summer.








The compact design simplifies transport, allowing access into remote areas. When on site, limited preparation is required and the building can be fully deployed in minutes. The building can be direct line or generator powered.




Short term, Artspan[®] portable Teleshops offer a viable building solution to assist you in completing job or contract. Long term, the Artspan[®] portable building can be moved from site to site to continually provide return on your investment.


TRANSPORT



DEPLOYED



OPTIONAL FLOOR DRAIN



STANDARD FEATURES

HD Skid Frame with winch points

Insulated steel man door

 $12^{\prime} \, x \, 14^{\prime}$ overhead door with manual opener, built-in man door

LED Lighting

Painted steel floor with drain pit

(2) 5KW forced air heaters

ETL certified electrical system

200 amp, 230v single phase service

(1) LED Exterior light with photo cell control

Emergency light

(8) 110v plugs

(1) 50 amp, 240v 1PH welder plug

Electric lift system to raise/lower building

Structurally engineered

AVAILABLE UPGRADES

In-floor heating system with electric boiler

600v 3PH service

Drive-through feature with second 12' x 14' overhead door

Electric overhead door opener(s)

High moisture electrical upgrade

Sloped floor with floor drain and sump pit

Stamped structural drawings

Ventilation system

7' 6" x 21' slide-out (single or dual)

Custom options available

Artspan[®] is leading the industry as a manufacturer of structural insulated steel panel products. We provide exceptional structural solutions for residential, commercial and industrial applications. We pride ourselves in offering exemplary service while providing high quality, innovative products to our customers.





Portions of this product may be covered by one or more U.S. or Canadian patents and/or pending patent applications.



ARTSPAN® SELF FRAMING PANELS ALSO PROVIDE BUILDING ENVELOPE SOLUTIONS FOR THESE TYPES OF PORTABLE BUILDINGS:

Modular Offices

Camp Units

Construction Offices

Washroom Facilities

Control Buildings

In-Plant Offices





Artspan[®] Inc. is owned by **WGI Westman Group Inc.**, a dynamic entrepreneurial group of companies that operate manufacturing, sales and distribution facilities in 77 centers in Canada and the US while maintaining dealer networks across North America, and a worldwide customer base.

Platinum member

Winkler, Manitoba

PHONE 204.331.1800 EMAIL office@artspaninc.com ONLINE artspaninc.com



Portable Teleshops